Learner Activity Sheet: Mobile Basics—Android



ACTIVITY #1: External Buttons and Touch Gestures

- 1. Locate the button to **turn on** your phone. Turn your phone on.
- 2. Locate the buttons to turn your phone's **volume up and down**. Turn the volume all the way down, then halfway up.
- 3. What do you do if you don't want your phone to ring? Use the button to silence your phone.
- 4. How do you see all of your apps?
- 5. How do you **scroll** through a website? _____



ACTIVITY #2: Common Apps

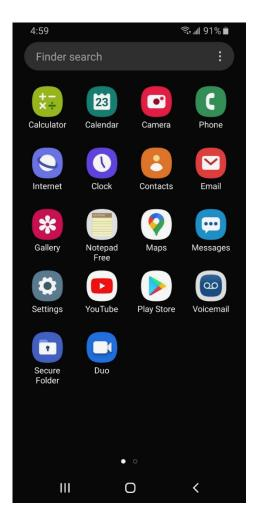
What app do you use to:

- 1. Send an email? _____
- 2. Search the web? _____
- 3. Send a text? _____
- 4. Record a video? _____
- 5. Make a phone call? _____

How do you get back to the Apps view when you have an app open?

Open the camera app and take a picture. Show the instructor the image you took.

Open the browser and search for the PLA Digital Learn website: https://www.digitallearn.org/ Scroll to the link about Accounts and Passwords. Tap the link and show the instructor your screen.

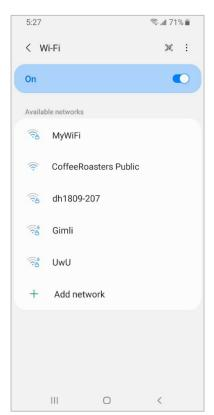


ACTIVITY #3: Getting Connected

Navigate to the available Wi-Fi-Networks screen on your device. Write down what steps you took to get there.

Write down one of the networks that is secure (if applicable).

Write down one that is public (if applicable).

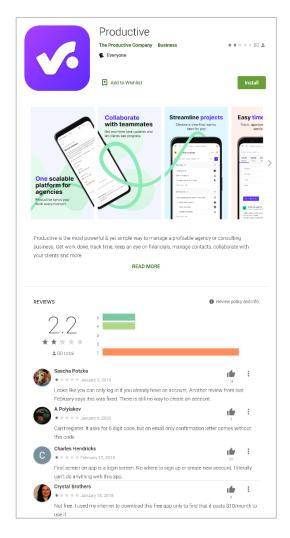


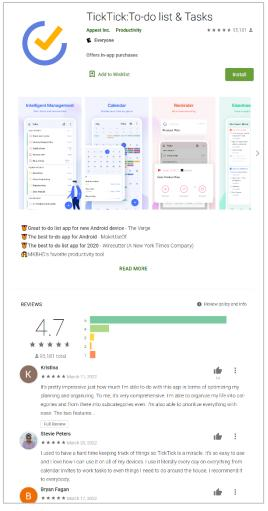
You're relaxing in a coffee shop. You want to connect to Wi-Fi and do some personal tasks on your smartphone. On your phone, you see this list of Wi-Fi networks. Which would you connect to? Why or why not?

You want to do some online banking at the coffee shop. Is this a good idea on the Wi-Fi network you're on? Why or why not?

ACTIVITY #4: Safety and Security

Which of these apps seems more trusted? How do you know?





Imagine you're at work talking with some co-workers. Even though your phone is locked, you receive a notification. What might be a problem in this situation? How could you address this problem?



ACTIVITY #5: Practice

Complete the Practice lesson for Using a Mobile Device (Android). You can either open a web browser and complete the activity on your own or follow along with the instructor. You can also complete this lesson on your mobile device.

- 1. In the address bar of the web browser, enter www.digitallearn.org.
- 2. Click on "Using a Mobile Device (Android)."



3. Scroll down and click on the Practice lesson.

