Learner Activity Sheet: Mobile Basics — iOS



ACTIVITY #1: External Buttons and Touch Gestures

- 1. Locate the button to turn on your phone. Turn your phone on.
- 2. Locate the buttons to turn your phone's volume up and down. Turn the volume all the way down, then halfway up.
- 3. What do you do if you don't want your phone to ring? Use the button to silence your phone.
- 4. How do you see all of your apps? ______
- 5. How do you scroll through a website? _____



ACTIVITY #2: Common Apps

What app do you use to:

- 1. Send an email? _____
- 2. Search the web? _____
- 3. Send a text? _____
- 4. Record a video? _____
- 5. Make a phone call? _____

How do you get back to the Home Screen when you have an app open?



Open the camera app and take a picture. Show the instructor the image you took.

Open the browser and search for the PLA Digital Learn website at https://www.digitallearn.org/. Scroll to the link Using a Mobile Device. Tap the link, and then show the instructor your screen.



ACTIVITY #3: Getting Connected

Write down one of the networks that is secure (if applicable). Write down one that is public (if applicable). You're relaxing in a coffee shop. You want to connect to Wi-Fi and do some personal tasks on your smartphone. On your phone, you see this list of Wi-Fi networks. Which would you connect to? Why or why not? NETWORKS CoffeeRoasters Public G35belmontDH # * ()	Navigate to the a you took to get the		Vi-Fi-Networks screen on your device. Write down what steps
You're relaxing in a coffee shop. You want to connect to Wi-Fi and do some personal tasks on your smartphone. On your phone, you see this list of Wi-Fi networks. Which would you connect to? Why or why not? NETWORKS CoffeeRoasters Public G35belmontDH You're relaxing in a coffee shop. You want to connect to Wi-Fi and do some personal tasks on your smartphone. On your phone, you see this list of Wi-Fi networks. Which would you connect to? Why or why not?	Write down one o	of the net	works that is secure (if applicable).
Wi-Fi Wi-Fi Wi-Fi Wi-Fi CoffeeRoasters Public G35belmontDH Wi-Fi Wi-Fi and do some personal tasks on your smartphone. On your phone, you see this list of Wi-Fi networks. Which would you connect to? Why or why not?	Write down one t	:hat is put	plic (if applicable).
635belmontDH	< Settings Wi-Fi Wi-Fi	11159€ ■	Wi-Fi and do some personal tasks on your smartphone. On your phone, you see this list of Wi-Fi networks. Which
		♀ (i)	
86 A © (i)			

You want to do some online banking at the coffee shop. Is this a good idea on the Wi-Fi network you're on? Why or

a ₹ (i)

Ask >

Ask to Join >

why not?

Apt 2 wifi

Ask to Join Networks

Auto-Join Hotspot

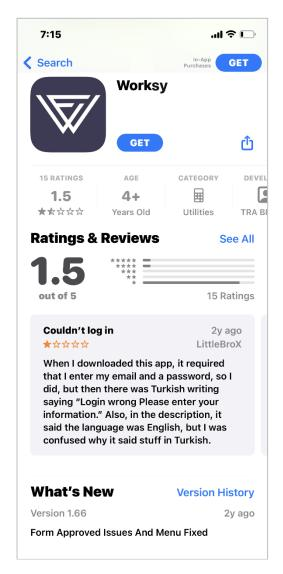
Known networks will be joined automatically. If no known networks are available, you will be asked before joining a new network.

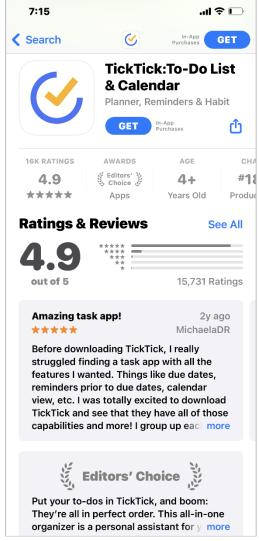
Allow this device to automatically discover nearby personal hotspots when no Wi-Fi network is available.



ACTIVITY #4: Safety and Security


Which of these apps seems more trusted? How do you know?







Imagine you're at work talking with some co-workers. Even though your phone is locked, you receive a notification. What might be a problem in this situation? How could you address this problem?



ACTIVITY #5: Practice

Please follow along with the instructor and participate in the practice and discussion.